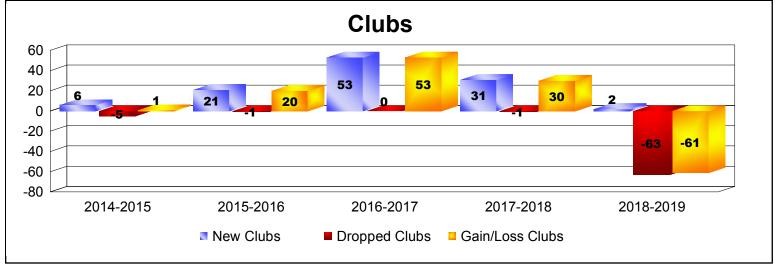
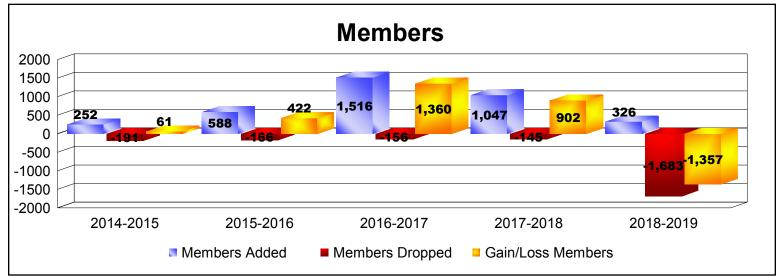
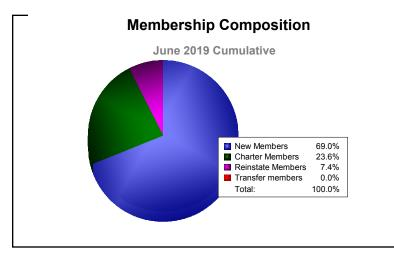
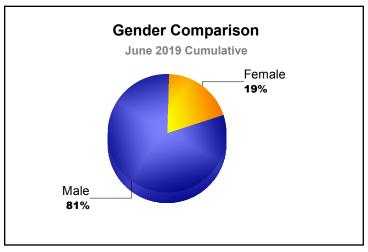
District 315B1 As of June 2019 Cumulative

Year	New Clubs	Dropped Clubs	Gain/ Loss Clubs	New Members	Charter Members	Reinstate Members	Transfer Members	Total Member Added	Total Members Dropped	Gain/ Loss Members
2014-2015	6	-5	1	95	144	11	2	252	-191	61
2015-2016	21	-1	20	162	425	1	0	588	-166	422
2016-2017	53	0	53	448	1061	5	2	1516	-156	1360
2017-2018	31	-1	30	380	642	20	5	1047	-145	902
2018-2019	2	-63	-61	225	77	24	0	326	-1683	-1357
Average	23	-14	9	262	470	12	2	746	-468	278









MBR0065 Page 1 of 1 10/3/2019 3:08:49PM